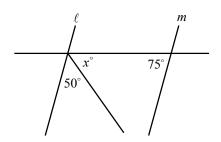
Lines and Angles 273

## Chapter 16 Practice Test

1

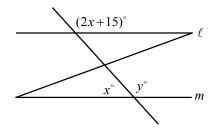


Note: Figure not drawn to scale.

In the figure above,  $\ell \parallel m$ . What is the value of x?

- A) 45
- B) 50
- C) 55
- D) 60

2

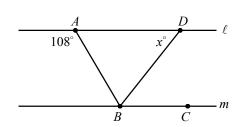


Note: Figure not drawn to scale.

In the figure above,  $\ell \parallel m$ . What is the value of y?

- A) 120
- B) 125
- C) 130
- D) 135

3

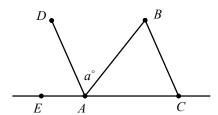


Note: Figure not drawn to scale.

In the figure above, lines  $\ell$  and m are parallel and  $\overline{BD}$  bisects  $\angle ABC$ . What is the value of x?

- A) 54
- B) 60
- C) 68
- D) 72

4

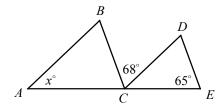


In the figure above,  $\overline{DA} \parallel \overline{BC}$  and  $\overline{AB}$  bisects  $\angle DAC$ . What is the measure of  $\angle BCA$  in terms of a?

- A) 180 a
- B) 2a-180
- C) 180 2a
- D) 2a 90

274 Chapter 16

5

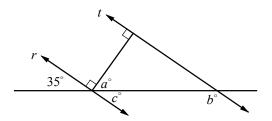


Note: Figure not drawn to scale.

In the figure above,  $\overline{AB} \parallel \overline{CD}$  and  $\overline{BC} \parallel \overline{DE}$ . What is the value of x?

- A) 47
- B) 51
- C) 55
- D) 57

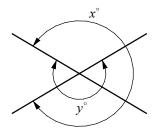
6



In the figure above,  $r \parallel t$ . What is the value of a + b?

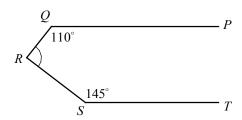
- A) 160
- B) 175
- C) 185
- D) 200

7



In the figure above, what is the value of x + y?

8



Note: Figure not drawn to scale.

In the figure above,  $\overline{PQ}$  is parallel to  $\overline{ST}$ . What is the measure of  $\angle QRS$ ?