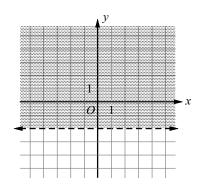
Exercises - Graphing Inequalities in Two Variables

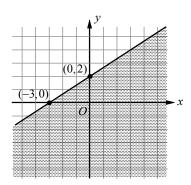
1



Which of the following inequalities represents the graph above?

- A) x > -2
- B) x < -2
- C) y > -2
- D) y < -2

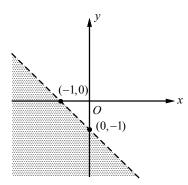
2



Which of the following inequalities represents the graph above?

- A) $2y-3x \ge 6$
- B) $2y 3x \le 6$
- C) $3y 2x \ge 6$
- D) $3y 2x \le 6$

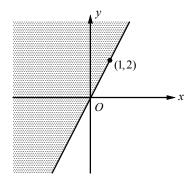
3



Which of the following inequalities represents the graph above?

- A) x + y < -1
- B) x + y > -1
- C) $x + y \le -1$
- D) $x+y \ge -1$

4



Which of the following inequalities represents the graph above?

- A) $2x y \ge 0$
- B) $2x y \le 0$
- C) $x-2y \ge 0$
- D) $x 2y \le 0$